

156 Epping Road Exeter, NH 03833

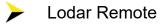
800-261-7219

Stock Number: 488829 KW T880 LJ

2025 Kenworth T880 LJ

Details:

- 2024 NRC 40TB-28'
- Galvanized Deck and Subframe



20k Winch







Full Chassis / Body spec attached

Price: \$331,143



Vehicle Summary

	Unit	Chassis	
Model:	T880 Series Conventional	Fr Axle Load (lbs):	20000
Туре:	FULL TRUCK	Rr Axle Load (lbs):	40000
Description 1:	T880 LJ	G.C.W. (lbs):	80000
Description 2:			
	Application	Road Conditions:	
Intended Serv.: I	Heavy equipment transport. Vehicles	Class A (Highway)	95
	US		
Commodity:	Heavy Machinery	Class B (Hwy/Mtn)	5
		Class C (Off-Hwy)	0
	Body	Class D (Off-Road)	0
Type:	Flatbed	Maximum Grade:	6
Length (ft):	24	Wheelbase (in):	292
Height (ft):	12	Overhang (in):	65
Max Laden Weight	t 8000	Fr Axle to BOC (in):	74
(lbs):			040
		Cab to Axte (in):	218
	Trailer	Cab to EOF (in):	283
No. of Trailer Axle	s: 0	Overall Comb. Length (in):	405.5
Туре:		- · · -	
Length (ft):	0	Special Req.	
Height (ft):	0	U.S. Domestic Registry, 50-state.	
Kingpin Inset (in):	0		
Corner Radius (in)	κ Ο		
	Restrictions		
Length (ft):	40		
Width (in):	102		
Height (ft):	15		
Approved by:		Date:	

Note: All sales are F.O.B. designated plant of manufacture.

Sales Code	Std/ Opt	Description	\$ List	Weight
Model				
0000810	S	T880 Series Conventional	234,126	15,549
0070060	S	T880	0	0
0072000	0	Chassis Operation Will Not Incl. Stationary application. Stationary operation is defined as running the engine under load while stationary at a substantial fraction of engine gross horsepower (60% or greater) for an extended period of time (longer than 5 - 10 minutes).	0	0
0080055	0	CARB Clean Idle Label - Cummins Engines	106	0
0080310	0	EPA Clean Idle Label - Cummins Engines	107	0
0090000	S	Non-Sleeper w/ Rear Axle Capacity less than 59K.	0	0
0098429	0	State of Registry: New Hampshire	0	0
Engine	& Equi	ipment		
0130359	0	Cummins X15 525 525@1900 1850@1000, 2024	11,711	336
		 with Intebrake, Performance Series N09420 C333 0Reserve Speed Limit Offset (N09380 C334 0Maximum Cycle Distance (C334 N09360 C400 252Reserve Speed Function Reset N09200 C399 120Standard Maximum Speed Limit N09400 C401 10Maximum Active Distance (C40 N09220 C402 0Expiration Distance (C402) N09540 C395 0Expiration Distance (C395) N09260 C121 65Maximum Accelerator Pedal Ve N09440 C234 YESEngine Protection Shutdown (N09460 C231 YESGear Down Protection (C231) N09580 C133 5Timer Setting (C133) N09680 C233 NOIdle Shutdown Manual Overrul N09480 C132 1400Max PTO Speed (C132) N09300 C128 65Maximum Cruise Speed (C128) N09500 C239 YESCruise Control Auto Resume (N09520 C238 YESAuto Engine Brake in Cruise N09240 C209 120High Ambient Temperature Thre N09760 C188 40Low Ambient Temperature Thre N09760 C189 60Intermediate Ambient Temperat N09700 C382 YESEnable Hot Ambient Automatic N09600 C397 FSEnable Impending Shutdown Wa N09600 C397 FSEnable Impending Shutdown Wa N09600 C397 FSEnable Impending Shutdown Fark Br 		
1000047	0	CARB Emissions Warranty Engine	0	

Sales Code	Std/ Opt	Description	\$ List	Weigh
1000151	S	PremierSpec	0	
1000244	0	Gearing Analysis: Balance power/economy blend results.	0	
1000256	0	Customer's Typical Operating Spd: 64 MPH	0	
1000524		RegistrationYear Year of Registration: 2024	0	
1000684	0	Effective VSL Setting NA	0	
1000858	0	Engine Idle Shutdown Timer Disabled	0	
1000859	0	Enable EIST Ambient Temp Overrule	0	
1000891	0	Eff EIST NA Expiration Miles Use only with MX and Cummins engines	0	
1002080	0	Air Compressor: Cummins 18.7 CFM, Naturally Aspirated for Cummins X15 engines	211	
1051200	S	Air Cleaner: Composite Firewall Mounted PACCAR or Cummins Engines	0	
1105220	0	Fan Hub: Horton 2-Speed for X15	24	
1123555	S	Cooling module: 1330 square inches. Includes aluminum radiator core, aluminum charge air cooler, translucent surge tank and washer bottle, silicone hoses, and extended life coolant.	0	
1160208	0	Bug Screen: Between Hood & Grille	128	
1247251	0	EXH: Single Can 2024 RH Under with Dual Side-of-Cab Tailpipes	1,525	-4:
1290436	0	Tailpipe: 7 in. dual 36 in. 45 degree curved.	649	
1292944	0	Dual Lower Chrome Exhaust Elbow	692	
1321109	0	Fuel Filter: PACCAR Standard Service Interval Fuel/Water Separator. 2017 and Later Emissions	74	
1321205	S	Run Aid:Fuel Heat *For Fuel Filter	0	
1321305	S	Start Aid:12V Heat *For Fuel Filter	0	
1500029	0	Kenworth Fuel Cooler Required for Cummins engines with a single fuel tank. Required for PACCAR MX-13 engine with a single fuel tank and stationary use: High RPM, low vehicle speed, sustained for longer than 1 hour. Optional for all other applications.	219	
1504005	0	Immersion Block Heater 120V 1500W W/ Plug Under Door on C500, T660, T800 & W900.	150	
1816260	0	Alternator: PACCAR 160 amp, Brush Type	-6	

•

Sales Code	Std/ Opt	Description	\$ List	Weight
1821210	S	Batteries: 3 PACCAR GP31 Threaded Post (700-730) 2100-2190 CCA dual purpose.	0	0
1836106	0	Mitsubishi 105P55 12V Starter with Cummins and PX PACCAR 12 volt electrical system. W/ centralized power distribution incorporating plug-in style relays. Circuit protection for serviceability, 12- volt light system w/circuit protection circuits number & color coded. Only for Cummins or PX engines.	0	0
1840065	S	12V Low Voltage Disconnect for Battery Protection	0	0
1901017	S	Remote PTO/Throttle, 12-Pin, Engine Bay Remote Control Provision	0	0
Transm	ission	& Clutch		
2016627	0	Transmission: Allison 4500RDS 6-speed, With PTO drive gear. No Retarder. 6th Generation controls. For vocational applications. Includes shift control, transmission oil temperature gauge, oil level sensor & heat exchanger. Transynd transmission fluid is standard on all Allison 1000, 2000, 3000 & 4000 series transmissions.	26,055	478
2406803	0	Driveline: 3 Dana SPL250XL W/ 2 Centerbearings Low maintenance offering from Spicer. On-highway 350K mi first service interval, 100K mi subsequent service interval on U-joint, splines lubed for life, quick disconnect end caps.	2,339	187
2410018	0	Torque Converter Included W/ Allison Transmission.	0	0
2410151	0	Pushbutton Control Center Console Mounted. Class 8 with Allison Transmission.	0	0
2410204	0	Allison Fuel Sense: Delete	0	0
2410244	0	J1939 Park Brake Auto Neutral	0	0
2410310	0	Allison Neutral at Stop	0	0
2429358	0	Rear Transmission Support Springs for transmission PTO applications are required to ensure that engine flywheel housings are not overloaded when transmission PTO's are installed.	92	0
2429378	0	Customer Installed Transmission PTO in the LH Mounted position (8 o'clock) for Allison 3000 & 4000 transmissions.	0	0
2495023	0	Two Steel Centerbearing Crossmembers Installed with Heavy-Duty Aluminum Gussets Replacing Standard.	490	70
Front A	xle & E	Equipment		
2536002	S	PACCAR FX-20 Front Axle rated at 20K 4" drop standard track	0	0
2607002	S	Front Brakes: 14,601-22K Bendix Air Disc Brakes.	0	0
2690025	0	Splined Rotor for Front Air Disc Brakes for Use with Iron Hubs.	-199	0
2690039	S	Integral Knuckle for Air Disc Brake, for use on PACCAR FX Steer Axle	0	0

	Std/ Opt	Description	\$ List	Weight
2702020	0	Front Hubs Iron Hub Pilot 20,000 lbs. 10 Bolt 16.5x6in. or 7in. or air disc brakes. 10 Bolt, 11-1/4 in. bolt circle. Consider Wheelguards (5850002) with aluminum wheels.	-185	80
2741970	S	ConMet PreSet Plus Hub Package; Front Axle.	0	C
2750001	S	Hubcap: Front Vented.	0	
2769000	S	Slack Adjusters Included W/Front Axle or Brakes. Also use with disc brakes.	0	
2790015	0	Front End Lowered: 1 in. Not Available W9B/L.	0	
2866020	S	Front Springs: Taperleaf 20K W/ Shock Absorbers w/ maintenance-free elastomer spring pin bushings. Standard with rubber pins except for C500 which has threaded pins. Not available on W900L. W900B use 2866021.	0	
2893642	0	Dual Power Steering Gear: 16-22K TRW THP60 Not for use on T3.	73	5
2899336	S	Power Steering Cooler:Radlator Mounted Air-to-Oil	0	
2900616	0	Threaded Bushings for Taperleaf Spring 16K, 18/20K, 22K, 40K replacing rubber.	103	
2900903	0	Front Bendix Air Disc Brake Dustshleld includes pad air disc brakes only.	72	
Rear Ax	le & E	quipment	1	
3121444	~			
	0	Dual Dana Spicer DSH40 Rear Axle rated at 40K w/ 11mm housing. Tandem, rear, axles	-324	-37
3200336	0	Dual Dana Spicer DSH40 Rear Axle rated at 40K w/ 11mm housing. Tandem rear axles. Rear Axle Ratio - 3.36.	-324	
	_	w/ 11mm housing. Tandem rear axles. Rear Axle Ratio - 3.36. Dual Rear Bendix Air Disc Brakes for Dual		
3200336	0	w/ 11mm housing. Tandem rear axles. Rear Axle Ratio - 3.36.	0	
3200336 3306001	O S	 w/ 11mm housing. Tandem rear axles. Rear Axle Ratio - 3.36. Dual Rear Bendix Air Disc Brakes for Dual rear axles to 46K capacity. Splined Rotor for Dual Rear Air Disc Brake for use with aluminum hubs. Dual Rear Hubs: Aluminum Hub Pilot 46K; 	0	
3200336 3306001 3392604	O S S	w/ 11mm housing. Tandem rear axles. Rear Axle Ratio - 3.36. Dual Rear Bendix Air Disc Brakes for Dual rear axles to 46K capacity. Splined Rotor for Dual Rear Air Disc Brake for use with aluminum hubs.	0 0 0	
3200336 3306001 3392604 3407050	O S S S	w/ 11mm housing. Tandem rear axles. Rear Axle Ratio - 3.36. Dual Rear Bendix Air Disc Brakes for Dual rear axles to 46K capacity. Splined Rotor for Dual Rear Air Disc Brake for use with aluminum hubs. Dual Rear Hubs: Aluminum Hub Pilot 46K; 11.25" bolt circle. Requires "R" series outer ends.	0 0 0 0	
3200336 3306001 3392604 3407050 3441972	O S S S S	 w/ 11mm housing. Tandem rear axles. Rear Axle Ratio - 3.36. Dual Rear Bendix Air Disc Brakes for Dual rear axles to 46K capacity. Splined Rotor for Dual Rear Air Disc Brake for use with aluminum hubs. Dual Rear Hubs: Aluminum Hub Pilot 46K; 11.25" bolt circle. Requires "R" series outer ends. ConMet PreSet Plus Hub Package; Dual Rear Axle. Rear Slack Adjusters Included W/ Axle or Air 	0 0 0 0 0	
3200336 3306001 3392604 3407050 3441972 3465900	O S S S S S	w/ 11mm housing. Tandem rear axles. Rear Axle Ratio - 3.36. Dual Rear Bendix Air Disc Brakes for Dual rear axles to 46K capacity. Splined Rotor for Dual Rear Air Disc Brake for use with aluminum hubs. Dual Rear Hubs: Aluminum Hub Pilot 46K; 11.25" bolt circle. Requires "R" series outer ends. ConMet PreSet Plus Hub Package; Dual Rear Axle. Rear Slack Adjusters Included W/ Axle or Air disc brakes. Spring Brakes Included W/ Dual Rear Air Disc	0 0 0 0 0 0	-37
3200336 3306001 3392604 3407050 3441972 3465900 3485002	O S S S S S S	w/ 11mm housing. Tandem rear axles. Rear Axle Ratio - 3.36. Dual Rear Bendix Air Disc Brakes for Dual rear axles to 46K capacity. Splined Rotor for Dual Rear Air Disc Brake for use with aluminum hubs. Dual Rear Hubs: Aluminum Hub Pilot 46K; 11.25" bolt circle. Requires "R" series outer ends. ConMet PreSet Plus Hub Package; Dual Rear Axle. Rear Slack Adjusters Included W/ Axle or Air disc brakes. Spring Brakes Included W/ Dual Rear Air Disc brakes. Rear Air Disc Brake Dustshlelds for Tandem	0 0 0 0 0 0 0	
3200336 3306001 3392604 3407050 3441972 3465900 3485002 3490902	0 S S S S S S S O	w/ 11mm housing. Tandem rear axles. Rear Axle Ratio - 3.36. Dual Rear Bendix Air Disc Brakes for Dual rear axles to 46K capacity. Splined Rotor for Dual Rear Air Disc Brake for use with aluminum hubs. Dual Rear Hubs: Aluminum Hub Pilot 46K; 11.25" bolt circle. Requires "R" series outer ends. ConMet PreSet Plus Hub Package; Dual Rear Axle. Rear Slack Adjusters Included W/ Axle or Air disc brakes. Spring Brakes Included W/ Dual Rear Air Disc brakes. Rear Air Disc Brake Dustshleids for Tandem axles; includes pads and rotor shields.	0 0 0 0 0 0 0 828	

Sales Sode	Std/ Opt	Description	\$ List	Weigh
		DSP40/DSP41(P)/DSH40(P)/DSH44(P)/D40-155 forward rear axle & rear rear. Under Speed Interlock is standard on T680.		
3744150	0	Rear suspension: Tandem Neway ADZ246 46K. 54 in. axle spacing. Air suspension w/ 10 in. ride height. Includes air suspension dump valve, single leveling valve & cast brake spiders.	4,166	220
3808131	0	1 Steerable Pusher: Watson-Challn 13.5K SL13	14,882	1,24
3820036	0	1 Steerable Pusher Brakes: Bendix Non-RSD 15x4 Use with 13.5Kaxle.	0	
3820523	0	1 Steerable Pusher Brake Drum 15x4 for Use With 13.5K axle.	0	
3821121	0	1 Steerable Pusher Hubs Aluminum Hub Pilot for use with 13.5K axle.	0	
3828334	0	Pusher or Tag: Gauge/Switch Dash-Mounted, Gauge LH driver's seat, regulator under driver door.	0	
3828401	0	Pusher: Gauge Digital Display Single Pusher 1	0	
3830145	0	Delete Standard Heavy-Duty Air Springs for Rear suspension.	-24	-2
3841136	0	1st Pusher Location: 136 in. From C/I Forward tandem axle or single rear axle.	0	
Tires &	Wheels			
Tires & 4017217		Front Tires: Michelin XZUS2 315/80R22.5 20PR	-251	ç
			-251 -1,192	9
4017217	٥¥	Front Tires: Michelin XZUS2 315/80R22.5 20PR		
4017217 4217415	° 🔭 °	Front Tires: Michelin XZUS2 315/80R22.5 20PR 42.8 in. Diameter, All Position 19.8 in. SLR. Rear Tires: Michelin X Multi D 295/60R22.5 18PR	-1,192	ع -1
4017217 4217415 4781954	0 🗡 0 U	Front Tires: Michelin XZUS2 315/80R22.5 20PR *** 42.8 in. Diameter, All Position 19.8 in. SLR. *** Rear Tires: Michelin X Multi D 295/60R22.5 18PR MN X LINE ENERGY Z295/60R22.5 Rear Tire Quantity: 8 Front Wheel: Alcoa 89U63 22.5X9 AL	-1,192	-1
4017217 4217415 4781954 4900008	0 🗡 0 U 0	Front Tires: Michelin XZUS2 315/80R22.5 20PR X 42.8 in. Diameter, All Position 19.8 in. SLR. Rear Tires: Michelin X Multi D 295/60R22.5 18PR MN X LINE ENERGY Z295/60R22.5 Rear Tire Quantity: 8 Front Wheel: Alcoa 89U63 22.5X9 AL Ultra One High Polish Wheel. Rear Wheel: Alcoa 89U64 22.5X9 AL K	-1,192 586 0	-1
4017217 4217415 4781954 4900008 5045268	0 0 U 0	Front Tires: Michelin XZUS2 315/80R22.5 20PR *** 42.8 in. Diameter, All Position 19.8 in. SLR. ** Rear Tires: Michelin X Multi D 295/60R22.5 18PR MN X LINE ENERGY Z295/60R22.5 Rear Tire Quantity: 8 Front Wheel: Alcoa 89U63 22.5X9 AL Ultra One High Polish Wheel.	-1,192 586 0 -236	-1
4017217 4217415 4781954 4900008 5045268 5245280	0 U 0 0	Front Tires: Michelin XZUS2 315/80R22.5 20PR X 42.8 in. Diameter, All Position 19.8 in. SLR. Rear Tires: Michelin X Multi D 295/60R22.5 18PR MN X LINE ENERGY Z295/60R22.5 MN X LINE ENERGY Z295/60R22.5 Rear Tire Quantity: 8 Image: Comparison of the second	-1,192 586 0 -236 2,612	-1
4017217 4217415 4781954 4900008 5045268 5245280 5781580	0 0 0 0 0	 Front Tires: Michelin XZUS2 315/80R22.5 20PR 42.8 in. Diameter, All Position 19.8 in. SLR. Rear Tires: Michelin X Multi D 295/60R22.5 18PR MN X LINE ENERGY Z295/60R22.5 Rear Tire Quantity: 8 Front Wheel: Alcoa 89U63 22.5X9 AL Ultra One High Polish Wheel. Rear Wheel: Alcoa 89U64 22.5X9 AL Ultra One High Polish Wheel. 1 Steerable Pusher: 2 Alcoa 89U64 22.5X9 AL Ultra One High Polish Wheel. 	-1,192 586 0 -236 2,612 713	
4017217 4217415 4781954 4900008 5045268 5245280 5781580 5850040	0 U 0 0 0 0	Front Tires: Michelin XZUS2 315/80R22.5 20PR 42.8 in. Diameter, All Position 19.8 in. SLR. Rear Tires: Michelin X Multi D 295/60R22.5 18PR MN X LINE ENERGY Z295/60R22.5 Rear Tire Quantity: 8 Front Wheel: Alcoa 89U63 22.5X9 AL Ultra One High Polish Wheel. Rear Wheel: Alcoa 89U64 22.5X9 AL Ultra One High Polish Wheel. 1 Steerable Pusher: 2 Alcoa 89U64 22.5X9 AL Ultra One High Polish Wheel. 1 Steerable Pusher: 2 Alcoa 89U64 22.5X9 AL Ultra One High Polish Wheel. Single Front Axle: 2 wheels Dura-Bright Mirror Polish Dura-Bright outboard surface of aluminum wheels. Dual Rear Axle Wheels: 4 Wheels Dura-Bright Mirror Polish Dura-Bright outboard surface of outer dual or single	-1,192 586 0 -236 2,612 713 119	-1
4017217 4217415 4781954 4900008 5045268 5245280 5781580 5850040 5859010	 ○ ○	 Front Tires: Michelin XZUS2 315/80R22.5 20PR 42.8 in. Diameter, All Position 19.8 in. SLR. Rear Tires: Michelin X Multi D 295/60R22.5 18PR MN X LINE ENERGY Z295/60R22.5 Rear Tire Quantity: 8 Front Wheel: Alcoa 89U63 22.5X9 AL Ultra One High Polish Wheel. Rear Wheel: Alcoa 89U64 22.5X9 AL Ultra One High Polish Wheel. 1 Steerable Pusher: 2 Alcoa 89U64 22.5X9 AL Ultra One High Polish Wheel. Single Front Axle: 2 wheels Dura-Bright Mirror Polish Dura-Bright outboard surface of aluminum wheels. Dual Rear Axle Wheels: 4 Wheels Dura-Bright 	-1,192 586 0 -236 2,612 713 119 308	-1

Sales Code	Std/ Opt	Description	\$ List	Weigh
Frame &	Equip	oment		
6056600	Ο	Frame Ralls: 10-3/4 x 3-1/2 x 3/8in. Steel 337in. to 416 in. Truck frame weight is 3.48 lbin. per pair of rails. Section modulus is 17.80, RBM is 2,132,000 in-lbs per rail. Frame rail availability may be restricted based upon application, axle/suspension capacity, fifth wheel setting, or component/dimensional specifications. The results of the engineering review may result in a change to the requested frame rail. If a change is required Kenworth Application Engineering will advise the dealer of the appropriate material specification for a substitute rail.	1,001	61
6141600	0	Full Steel Insert: for 10-5/8 in. or 10-3/4 in. Steel 337 in. to 416 in. or 2nd insert for 11-5/8 in. steel frame. Adds 1,149,000 in-lb to main rail RBM. Truck insert weight is 2.05 lbin. per pair of rails. Full frame insert length is equal to wheelbase plus rear frame cutoff plus dimension forward of front axle by model. See databook addendum section 7.2.	2,785	77
6302461	0	Bumper: Tapered Chrome Steel Channel. Requires a bumper setting code.	598	6
6319485	S	48.5 in. Bumper Setting. Requires a Bumper Code.	0	
6324025	0	Front Tow Hook: Center Mounted, Cast. Requires iron front drive brackets.	303	2
6390001	0	Steel Shackle Links.	10	
6391201	0	Custom Frame Layout: One Chassis CFL F/T: SAME AS #321581 CFL DEF: SAME AS #321581 CFL BBX: SAME AS #321581 CFL A/T: SAME AS #321581 CFL C/M: SAME AS #321581	1,380	
6400641	0	Battery Box Cantilever Aluminum BOC with Polished smooth aluminum cover.	696	1
6409902	0	Battery Box Location: RH Side.	116	1
6451094	0	T470, C5, T6, T8 Polished DPF/SCR or CNG Cover with step. For use w/ 2010 or later exhaust systems. For T8, use extended length polished battery box on opposite rail to match the length of under cab components.	462	
6490440	0	Heavy-Duty BOC Crossmember Assembly.	209	2
6679860	0	Final End-of-Frame Cut-Off Dimension Will be modified to 61 in. to 65 in.	0	
6721102	S	Rear Mudflap Arms: Betts B-25 Standard-Duty, straight. Includes B1732 mounting brackets as standard.	0	n .
6722000	S	Rear Mudflap Shields: White Plastic Antisail W/ Kenworth logo.	0	
6742009	S	Square End-of-Frame W/O Crossmember; Non-Towing.	0	

•

Fuel Tanks & Equip

Sales Code	Std/ Opt	Description	\$ List	Weigh
7210090	0	Fuel Tank: 90 US Gallon 24.5 in. Aluminum Under replace. Class 8 fuel tanks w/o locking caps include an anti-siphon device on the filler neck.	156	4
7722153	S	Small Round DEF Tank, 14 Gallons. The DEF tank will be located on the side you specified. If you have specific configuration or body builder concerns, please utilize the Custom Frame Layout option. Standard capacity is calculated by fuel capacity of the vehicle and will accommodate two diesel fill-ups for every DEF fill-up. For 1:1 DEF fuel fill ratio, add 7889204.	0	
7831008	0	6 in. Wide Lower Fuel Tank Step, for One 22 in. or 24.5 in. tank LH.	90	
7840015	0	Polish Only One Aluminum Tank.	477	
7840038	0	Polished Cover for 1 DEF Tank Any Size.	356	
7880009	0	Mechanical Anti-Roll Channel for One Tank	79	
7889061	0	Polished Stainless Steel Tank Straps for 1 Tank.	87	
7889206	0	Minimum Required DEF to Fuel Fill Ratio.	0	
7889245	S	Anti-Siphon Device in Fuel Tank Filler Neck. For any number of fuel tanks.	0	
7889604	S	DEF Tank Location is LH.	0	
7920090	0	Location: 90 gal fuel tank LH under cab	0	
Cab & E	quipm	lent		
8025301	S	Cab: Stamped Aluminum Cab with Panoramic Curved glass windshield. Standard with stamped aluminum doors, heavy duty in-swinging hinges, and triple sealed doors. Manufactured using self- piercing rivets and structural adhesive. Includes LED exterior marker lights and turn signals.	0	
8090604	0	Hood: T880 Standard Length With Mechanically Fastened Fenders. 122.6 inch BBC.	350	1
8098212	0	Bright Engine Air Intake Chrome Trimmed Engine Air Intake on Both Sides of Hood	109	
8108003	0	Ember Filter For Cabin Alr. Used to keep embers out of the HVAC filter element. Cannot be used with code 8108002.	52	
8108011	S	Cab HVAC - Day Cab and 40 in. Sleeper System With Defrost, A/C, and 48,000 BTU/hr Heater. Includes automatic temperature control with one touch defrost operation and dash mounted cab temperature and solar intensity sensors. Pleated fresh air filter and cabin recirculation air filter standard. The Kenworth HVAC system is designed to provide optimal heating and cooling in all operating environments without need for additional insulation. Cab	0	
8190138	0	HVAC without sleeper heater AC is available with 40in sleeper. Shutoff Valves to Isolate Primary Heater Remote mounted on frame under cab.	58	

Ť

Sales Code	Std/ Opt	Description	\$ List	Weight
8201043	0	Kenworth Smartwheel: 18 in. Leather Wrapped With Integrated Radio and Cruise Controls.	94	2
8201051	0	Column Mtd Retarder Control, RH Side Use with Manual & Allison Transmissions Only.	0	0
8201200	S	Adjustable Telescoping Tilt Steering Column.	0	0
8203060	0	5 Sets of Keys. Replaces Standard 2 Sets of Keys.	32	C
8203162	0	Switch To Operate Fan When Parking Brake is Set & Air Conditioner is On.	33	C
8203196	0	Dash Mounted Compact Trailer Brake Valve. Self Returning.	0	(
8205135	0	Information for Customer-Installed PTO Muncie 10-bolt.	0	(
8205160	0	Dash SW: Bendix Work Brake Electric Over Air SW To Apply All Service Brakes	222	(
8205177	0	Dash Switch:1st Allison-Mounted PTO. Electric switch and wiring are factory-installed to control the 1st Allison Trans mounted PTO.	242	(
8208498	0	Five Spare Switches: Wired to Power.	192	
8220106	0	Gauge: Dash Mounted Air Filter Restriction Gauge.	158	
8221144	0	Gauge: Air Suspension Pressure Gauge.	143	
8222404	S	Gauge: DD Virtual Gauge - Oil Temp Engine	0	
8222413	S	Gauge: DD Virtual Gauge - Manifold Pressure Boost	0	
8222414	S	Gauge: DD Virtual Gauge - Engine Percent Torque	0	
8222712	0	Gauge: Fuel Fliter Restriction Gauge.	139	
8225658	0	Gauge: Axle Oll Temperature, Dual-Drive Axle. (2 gauges) w/integral warning light.	227	
8282027	S	Main Instrument Package: 15" Digital Display. Includes Speedometer, Tachometer, Primary Air Pressure, Secondary Air Pressure, Fuel Level #1, DEF Level, DPF Filter Status, Fuel Economy, Oil Pressure, Coolant Temp, OAT and Voltmeter, and Air Application.	0	
8300008	S	Interior Color: Slate Gray	0	
8330102	S	Interior Package: Vantage Daycab Includes durable headliner and vinyl sidewalls with geometric patterned trim and anodized aluminum accents throughout. Convenient overhead storage cubbies, full size glove box, two center console cupholders, and large door pad map pocket. Standard LH/RH power windows, electric door locks, interior LED lighting, nighttime-friendly red ambient lighting	0	

Sales Code	Std/ Opt	Description	\$ List	Weight
		for dash and footwell, and door mounted courtesy light. Includes two standard 12V power outlets. Driver sunvisor includes strap.		
8390634	S	Rubber Floormat	0	0
8410277	0	Driver Seat: GT702 HB with Ultraleather material and integral heat. The GT702 is standard with a single air bag, scissor linkage seat suspension that incorporates seat height memory, auto- leveling valves with exit air dump, and adjustable damper. It includes a dual chamber lumbar support, 10in Fore/Aft adjustment, 5in Up/Down adjustment with protection zones, 2.5in pan extension, 51 degree seat back recline, and 16 degree full seat tilt. Includes 3-point matching seat belts. DR seat standard w/ dual armrests.	558	10
8460277	0	Rider Seat: GT702 HB with Ultraleather material and integral heat. The GT702 is standard with a single air bag, scissor linkage seat suspension that incorporates seat height memory, auto- leveling valves with exit air dump, and adjustable damper. It includes a dual chamber lumbar support, 10in Fore/Aft adjustment, 5in Up/Down adjustment with protection zones, 2.5in pan extension, 51 degree seat back recline, and 16 degree full seat tilt. Includes 3-point matching seat belts. Rider seat standard w/ LH armrest.	818	44
8490181	S	Seat Color: Black	0	
8601881	0	CB Radio: Cobra 29. W/ Header Mounted Quick release. Includes transceiver & separate speaker remote-mounted in headliner & dual CB antennas. Includes sound tracker & illuminated panel.	589	1
8698982	0	Mid Level Audio System - Daycab: High Performance Door and B-Pillar Speakers.	49	
8700196	0	Turn Signal: Self-Cancelling	273	
8700283	S	LH and RH Trip Ledge Rain Deflectors	0	
8700406	0	Stainless Steel Permit Panel on Cab, Driver Side only	108	
8700663	S	Kenworth TruckTech+: This system provides the World's Best reporting of engine and aftertreatment fault codes, as well as enhanced support for the truck owner through rapid communication of fault severity and recommended actions. This is standard on all Kenworth models with a PACCAR MX engine, Cummins X15 engine, PX engine or Natural Gas engine.	0	
8700966	0	Kenworth NavPlus HD Navigation System: Vantage, Splendor, APEX, Summit, or Pinnacle interior. System hardware includes: head unit that mounts in radio opening and 7in. high resolution touchscreen display mounted in dash area four. Includes: Truck specific navigation by ALK, Sirius and XM satellite radio receiver.	2,539	
8800260	0	Long Grabhandle RH Side Mounted to Side -of-Cab exhaust.	67	
8800262	0	Long Grabhandle LH Side Mounted to Side -of-Cab exhaust.	67	
8800402	S	Dual Cab Interior Grabhandles: A Pillar Mounted Dash Wrap and B Pillar Mounted Grabhandles	0	

Sales Code	Std/ Opt	Description	\$ List	Weight
8832113	S	Kenworth Daylite Door With Standard LH/RH electric door locks and LH/RH electric window controls.	0	0
8841411	S	Single Air Horn Under Cab.	0	0
8850139	S	Look-Down, Pass. Door, Black 11x6	0	0
8865003	∘ ¥	Aero Mirror: Dual Kenworth Chrome Aero. Motorized Heated Mirrors, 7in X 13in With Chrome Mirror Shell and Black Mirror Arms. Also Includes LH/RH Heated 6in X 7in Convex Mirrors. Mirror Brackets Set For 8-1/2 ft Load Width. Mirror Controls Located On Driver Side Door Pad.	¥ ³⁵⁸	0
8871446	S	Rear Cab Stationary Window 19in x 36in	0	0
8890101	S	One-Piece Bonded-In Windshield With Curved Glass. Standard.	0	C
8890135	S	Exterior Stainless Steel Sunvisor.	921	19
8890300	0	Fender Close-Out: Below Headlamp, Behind bumper. *NOT available with 3-piece bumper.	214	(
8890349	S	Wheelwell Fender Extension: 2,5 Inches	0	
8890876	S	Kenworth Cab/Sleeper Air Suspension.	0	
8891013	0	Extreme Temperature Insulation: Daycab Additional cab side wall insulation with improved material properties over standard insulation package.	159	
Lights 8	Insta	uments		
9010553	S	Headlamps: SAE Dual Halogen Complex Reflector	0	(
9022137	S	Marker Lights: Five, Rectangular, LED	0	
9030016	S	Turn Signal Lights: Flush Mounted LED. Mounted at top of fender wheel arc.	0	
9030052	S	LED Stop, Turn, Tall: With Two LED Backup Lights and With An LED License Plate.	0	
9058085	0	Switch, Wire, Indicator Light: C/I Flood 1st SW Thru Grommet Under Cab	136	
9090039	S	Marker Lights: Interrupter Switch. Included in Turn Signal For All Models Except T3. The T3 Switch Is In The Dash.	0	
9090049	S	Omit Brake Light with Engine Brake. Can only be selected when chassis also has engine brake. Cannot be used with options to delete engine brake.	0	
9090115	0	Reflectors: Two Midframe	24	
3030110				
9090126	0	Electric Backup Alarm: Meets SAE J994 & OSHA requirements.	175	

t.

ales Iode	Std/ Opt	Description	\$ List	Weigh
		automatically reset after removal of excess load.		
Air Equi	pment			
9101219	0	Air Dryer: Bendix AD-HF Extended Purge Heated With Puraguard	148	
9108001	S	Moisture Ejection Valve W/ Pull Cable Drain.	0	
9110020	0	Full Truck Kit Gladhands mounted at end-of-frame. Seven-way female receptacle mounted at end-of-frame in taillamp bracket. Kit includes dash mounted trailer air supply valve, trailer hand control valve, and hoses/fittings for the valves. Dash mounted parking brake valve, tractor protection valve, and spring brake inversion/relay valves are standard.	981	1
9140020	S	Nylon Air Tubing in Frame & Cab, Excluding Hoses subject to excessive heat or flexing.	0	
9140085	0	Bendix LQ-5 Ratio Valve: for Kenworth-Installed pusher/tag. LQ-5 valve limits the amount of air applied to the pusher brakes. Helps prevent lockup in lightly loaded conditions.	174	
9140254	0	Locate Air Dryer Inside RH Rail BOC. This code requires the use of a custom frame layout code.	0	
9140328	0	Trailer ABS Electric Supply Through SAE J560 7-pin connector per TMC RP137).	0	
Extende	d Warr			
9200021	S	Base Warranty - Standard Service Heavy Duty 12 months / 100,000 miles / 160,000 km.	0	
9212651	0	TruckTech+ RD - 3YR Sub Cummins Engines	499	
9220005	0	Base Warranty: Emissions (CARB Operation) 5YR/350K MI - X15 PER/PRO Engine	3,495	
Miscella	neous			
9409852	0	GHG Secondary Manufacturer: Does Not Apply	0	
9490003	0	Additional Lead Time Required for Off Highway & /or specialty component truck.	0	
9490206	0	Warning Triangle Reflector Kit: Shipped Loose. Kit consists of 3 triangles in plastic carrying case. Not floor mounted.	56	
9490645	0	Zinc Phosphate Frame Rail Paint Processing. Requires frame rail code. Code is for 1 pair of rails.	405	
9490647	0	Zinc Phosphate Frame Insert Paint Processing. Requires any 1st frame insert code. Code is for 1 pair of any frame inserts.	405	
9491659	S	VMUX Architecture	0	1
Promoti	ons			
Paint				
rann				

.

Sales Code	Std/ Opt	Description	\$ List	Weight
		N9702 A - L0006 WHITE N9720 FRAME N0001 BLACK		
9943004	0	Bumper Unpainted	0	0
9943048	0	Day Cab Bulk Paint	0	0
9943050	0	Day Cab Standard Paint	0	0
9944820	S	1 - Color Paint - Day Cab Color will be White if no other color is specified.	0	0
9965510	S	Base Coat/ Clear Coat. The Kenworth Color Selector contains additional instructions, as well as information on Kenworth paint guidelines and surface finish applications. Kenworth is standard with Dupont Imron Elite paint.	0	0

ÿ.

Special Requirements

Special Requirement 1 0098025

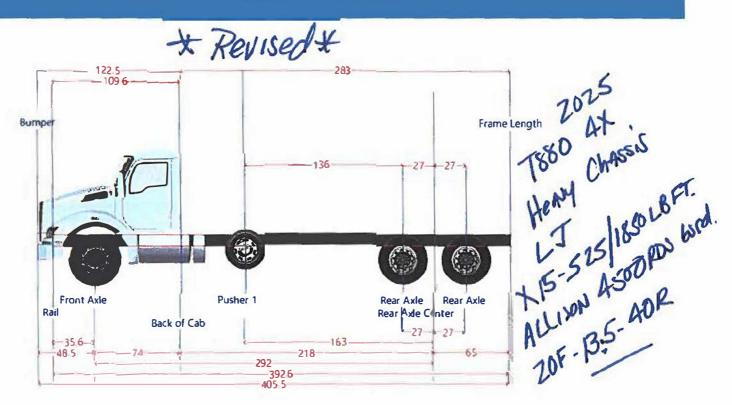
Special Requirement 2

Special Requirement 3

Special Requirement 4

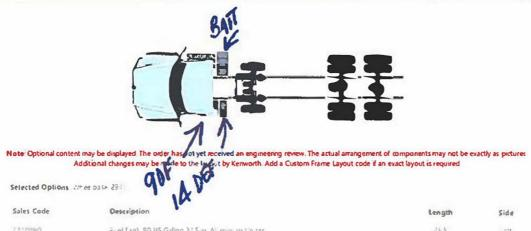
Order Comments

HORIZONTAL DIMENSIONS



Dimension	Measurement	Start	End
Axle Spacing	54	265	319
Bumper to Back of Cab	122.5	-48.5	7.4
Bumper to Front Axle	.13 5	-43 5	0
Bumper to Front Frame	129	48.5	-35 6
Cab to End of Frame	283 0	71	357
Cab to Rear Axle	2180	74	292
Effective Bumper to Back Of Cab	122.5	-48 5	7.4
Frame Length	392.6	-35.6	357
Front Axle to Back of Cab	7.0	0	7 \$
Front of Frame to Axle	35.6	35.6	0
Load Space	283 0	74	357
Overall Length	405 5	-185	357
Overhang	65 0	292	357
Pusher Offset #1	09 0	265	292
Pusher Offset 12	27 0	265	202
Pusher Offset 13	27.0	265	292
Tag Offset	17.0	29	3:3
Wheelbase	292	0	292

FRAME LAYOUT



Sales Code	Description	Length	Side
23320965	Fiel Fash 90 US Gallon 215 in Alluminum Uniter	25.5	1.271
3721-043	Small Rolling Dife Tank, 14 Galloos	3.2	-
640204	Battery Box Cantilever Alumin um BOC with Parished	-12	400

Quote

Date	Estimate #
2/14/2024	488829

156 Epping Rd. Exeter, NH 03833 (603)778-8158 www.netruckcenter.com

Name / Address

New England Truck Center 156 Epping Road Exeter, NH 03833

		OP#		PO#
		488829		STOCK
Item	Description	Qty		Total
Chassis	2025 WHITE KENWORTH T880 LJ VIN# 124046 FET		1	234,578.76
	INCLUDED			
40-1411	2024 NRC 40TB-28' SERIAL# 40-1411		1	67,705.00
FET Payable	BODY FET		1	10,206.98
C-NC21	40 000 TB		1	0.00
C-4028	28' - 40 000 TB		1	0.00
C-NC46	COMPLETE EQUIPMENT		1	0.00
C-D415	5 CHAIN SLOTS PER SIDE (18 TOTAL FOR 25', 26', 27', 28', 29', 30')		1	0.00
C-D44-4	SINGLE ROW OF (4) EXTRA CHAIN SLOTS IN THE CENTER OF DECK		1	0.00
C-DO	1/4" STEEL CHECKER PLATE (STANDARD FOR 40 000-TB)		1	0.00
C-C3	FLAT TOP DECK WITH STAKE POCKET, WITHOUT REMOVABLE RAILS		1	0.00
C-B3S	3" HIGH X 9" SPACING (STANDARD FOR 30 000-TB AND 40 000-TB)		1	0.00
C-L16	5 MARKER LIGHTS PER SIDE		1	0.00
C-T04-1	DP 20,000 LBS WITH 5/8" X 75' WIRE ROPE(STANDARD FOR 40 000-TB)		1	0.00
C-NC156	WINCH AIR FREE SPOOL ON LEFT HAND SIDE (NC)		1	0.00
C-NC30	75' STEEL WIRE ROPE		1	0.00
C-CR01	SWIVEL HOOK		1	0.00
C-NC25	TANDEM AXLE		1	0.00
C-12V	12V WIRING		1	0.00
C-E51	HEAVY DUTY TOW BAR T-BAR 4" X 4" (STD)		1	0.00
C-G20	GALVANIZED SUB-FRAME AND BUMPER		1	0.00
C-NC17	CLEAR MARKER LIGHT		1	0.00
C-L118	8 X 4 1/2" LIGHT (6 RED (STOP-FLASH) / 2 BACKUPS) - ON BUMPER		1	0.00
C-NC11	LEVER CONTROL STANDARDS		1	0.00
C-S052	STAINLESS ON REAR BUMPER		1	0.00
		Total		

Quote

Date	Estimate #
2/14/2024	488829

156 Epping Rd. Exeter, NH 03833 (603)778-8158 www.netruckcenter.com

Name / Address

New England Truck Center 156 Epping Road Exeter, NH 03833

		OP#		PO #
		488829		STOCK
Item	Description	Qty		Total
C-G012	STABILIZER GRIP (30,000 & 40,000 LBS) (4X4)		1	0.00
C-L112-1	2 LED WORK LIGHTS ON TOP OF THE REAR BUMPER		1	0.00
C-A432	TRAILER HITCH & PINTLE HOOK ADAPTOR (4 HOLES) (T-BAR 4X4)		1	0.00
C-A1	STANDARD CHAIN RACK		1	0.00
C-A12	STD WINCH EMBEDDED IN CHAIN RACK		1	0.00
C-L118	8 X 4 1/2" LIGHT (6 RED (STOP-FLASH) / 2 BACKUPS) - ON CHAIN RACK		1	0.00
C-NC40	CHAIN RACK NRC BLACK PAINT		1	0.00
C-S093	STAINLESS ON SIDES AND HEAD OF CHAIN RACK		1	0.00
C-L112-1	2 LED WORK LIGHTS UNDER THE TOP OF THE CHAIN RACK		1	0.00
C-LO6P	WIRELESS REMOTE CONTROL LODAR 6 BUTTONS		1	0.00
C-A421	RECOVERY ROLLER GUIDE (ROLLBACK)		1	0.00
C-S056	STAINLESS ON OIL TANK		1	0.00
C-NC110	WIRED TOWLIGHT ONLY		1	0.00
C-T6	TOUCHPAD WITH FUSELESS LIGHTING SYSTEM CONTROLLER		1	0.00
C-P-O	NO NEW CUSTOM REQUEST		1	0.00
C-DISCLAIMER	CUSTOMER, FINAL PURCHASER OR END USER HAS BEEN INFORMED OF THE RISKS AND BENEFITS OF HOT DIP GALVANIZING (HDG) OF HIS NRC CAR CARRIER DECK		1	0.00
C-NC26	"BLACK POLYMER CONTROL BOXES (STANDARD)		1	0.00
C-RACK6	74" (1880MM) - HEIGHT ABOVE FRAME RAILS (C#6)		1	0.00
C-PGAL-2	DECK GALVANIZED (OPTION FOR 24'-30' DECKS)		1	0.00
	UNCONFIGURABLE ITEMS			
DESTTRANSPORT	DESTINATION TRANSPORT CHARGE		1	1,300.00
30/40TBINSTALL-IN	DEALER INSTALL WITH PTO, HOSE TRACK, STANDARD STOCK PAINT AND DETAIL		1	11,500.00
72AMBJUSTLB-INST	72" AMBER JUSTICE LIGHT BAR INSTALLED		1	2,450.00
TU824003-INST	60" BAWER STAINLESS TOOLBOX INSTALLED		2	3,403.20
		Total		

Quote

Date	Estimate #
2/14/2024	488829

156 Epping Rd. Exeter, NH 03833 (603)778-8158 www.netruckcenter.com

Name / Address

New England Truck Center 156 Epping Road Exeter, NH 03833

		OP#	PO #
		488829	STOCK
Item	Description	Qty	Total
	PRICING BASED OFF OF CURRENT DATA. PRICING SUBJECT TO CHANGE ONCE CLOSER TO BUILD TIME OF UNIT		
		Total	\$331,143.9

SAID VEHICLE(S) FOR A REASON BEYOND THE BUYER'S DEPOSIT IS NOT REFUNDABLE UNLESS THE BUYER CANNOT TAKE DELIVERY OF SAID VEHICLE(S) FOR A REASON BEYOND THE BUYER'S CONROL. IN THAT EVENT, THE DEALER MAY, BUT WILL NOT BE REQUIRED TO, RETURN THE DEPOSIT TO THE BUYER, LESS ANY EXPENSES WHICH THE DEALER HAS INCURRED IN ACCEPTING AND PROCESSING THIS ORDER. THE BUYER'S FAILURE TO OBTAIN FINANCING BEFORE SCHEDULED DELIVERY IS NOT A REASON BEYOND THE BUYER'S CONTROL. THE BUYER WILL ALSO BE SUBJECT TO ANY PRICE INCREASES THAT ARE RECEIVED BY THE DEALER PERTAINING TO THE CHASSIS OR BODY. BY SIGNING THIS THE BUYER ACKNOWLEDGES HAVING READ AGREEING TO THESE TERMS AND CONDITIONS.



Terms & Conditions

- Once the buyer accepts this order, the buyer's deposit is not refundable unless the buyer cannot take delivery of the said vehicle(s) for a reason beyond the buyer's control. In that event, the dealer may, but will not be required to return the deposit to the buyer, less any expenses which the dealer has incurred in accepting and processing this order. The buyer's failure to obtain financing before scheduled delivery is not a reason beyond the buyer's control.
- The buyer will be subject to any price increase and or surcharge that are received by the dealer pertaining to the chassis or body.
- The buyer will be subject to any price increase on raw materials / parts that are incurred from the time of placing the order to the actual time of build and delivery of the unit(s).
- By signing this the buyer acknowledges having read and agreeing to these terms and conditions.

Date:		
Signature of Purchase	er:	
Opp#	Chassis:	Body:
NETC Representative:		

"Everything Truck"